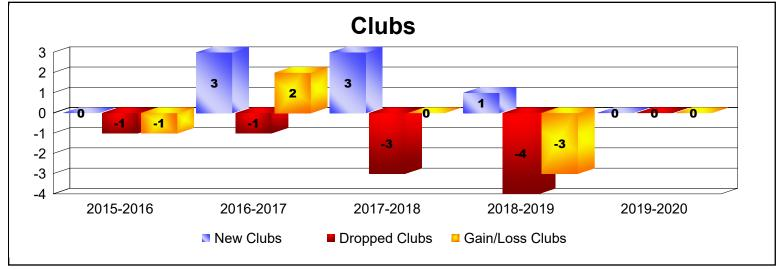
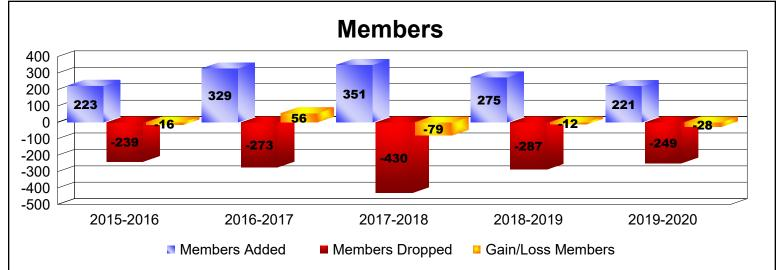
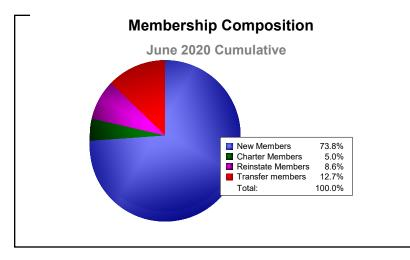
District 35 I

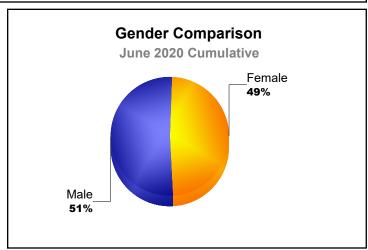
As of June 2020 Cumulative

Year	New Clubs	Dropped Clubs	Gain/ Loss Clubs	New Members	Charter Members	Reinstate Members	Transfer Members	Total Member Added	Total Members Dropped	Gain/ Loss Members
2015-2016	0	-1	-1	158	8	9	48	223	-239	-16
2016-2017	3	-1	2	166	116	9	38	329	-273	56
2017-2018	3	-3	0	220	74	20	37	351	-430	-79
2018-2019	1	-4	-3	186	46	19	24	275	-287	-12
2019-2020	0	0	0	163	11	19	28	221	-249	-28
Average	1	-2	0	179	51	15	35	280	-296	-16









MBR0065 Page 1 of 1 7/7/2020 3:45:26AM